



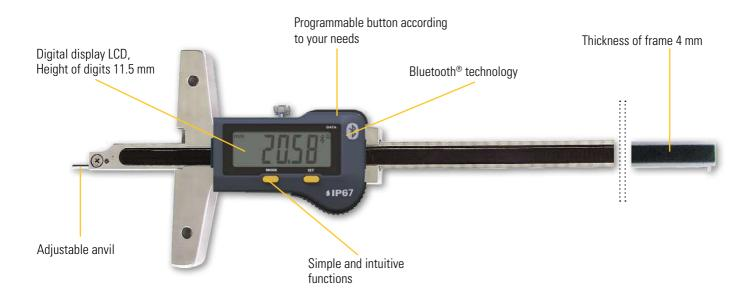
## Depth gauge

### S\_Depth EVO

#### DESCRIPTION ROTARY PIN

- High-quality, ergonomic depth gauge with integrated Bluetooth® system
- 100 mm wide bridge with holes for the attachment of an additional wider bridge
- Measuring pin Ø 1.5 x 5 mm can be rotated and locked in the desired position by a clamping screw
- · Hardened and ground stainless steel frame, thickness 4 mm
- New extra-large display unit with 11.5 mm high digits
- Convenient push button for sending data that can also be programmed with another function
- Memorising the home position even when the instrument is switched off
- Measuring range 300, 400 and 600 mm
- Protection class IP67





#### ISO 13385-2

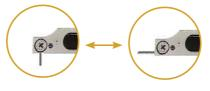


SIS Smart Inductive System



#### **∮**IP67

\* **SIS** Street description on page 5



Adjustable anvil!



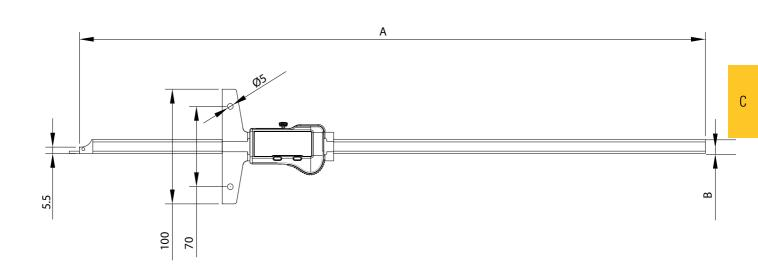


## Depth gauge

# S\_Depth EVO

DIMENSIONAL DRAWING

**ROTARY PIN** 



### TECHNICAL SPECIFICATIONS

		812-1621	812-1623	812-1625
Measuring range	mm	200	300	500
Max. Error	μm	30	30	50
Resolution	mm	0.01		
A	mm	300	400	600
В	mm		12x4	
Output data		Bluetooth <sup>®</sup> wireless technology*		
Functions		Zero setting, Preset (max 999.99), mm/inch, Hold, Data		
Smart Inductive Sensor			•	

<sup>\*</sup> Up to 8 instruments connected per dongle #981-7100